# **Provider Solvency Update**

## November 8, 2012

## Michelle Yamanaka Supervising Examiner



### **Provider Solvency Unit**

- Financial Survey Reviews
- Claims Settlement Practices Reviews
- Approve and monitor the Corrective Action Plan Process and approve Corrective Action Plans
- Claims and Provider Dispute Resolution Audits



### **Risk Bearing Organization (RBO) Financial Reporting As of 6/30/12**

185 Risk Bearing Organizations file survey reports : Annual:

 All RBOs file Annual Survey Reports (based on audited financial statements)

Quarterly:

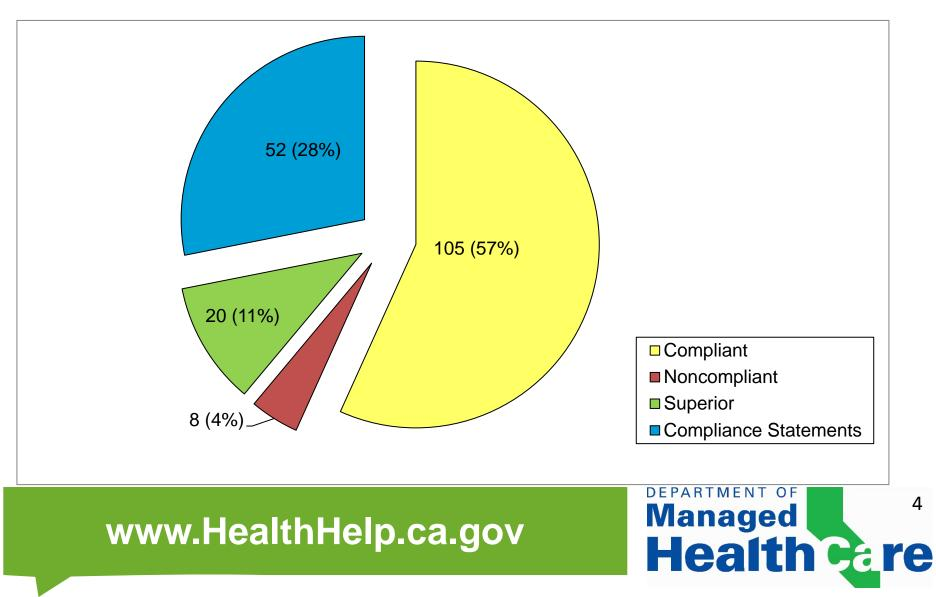
- 133 RBOs file Quarterly Survey Reports
- 52 RBOs file Compliance Statements

Monthly:

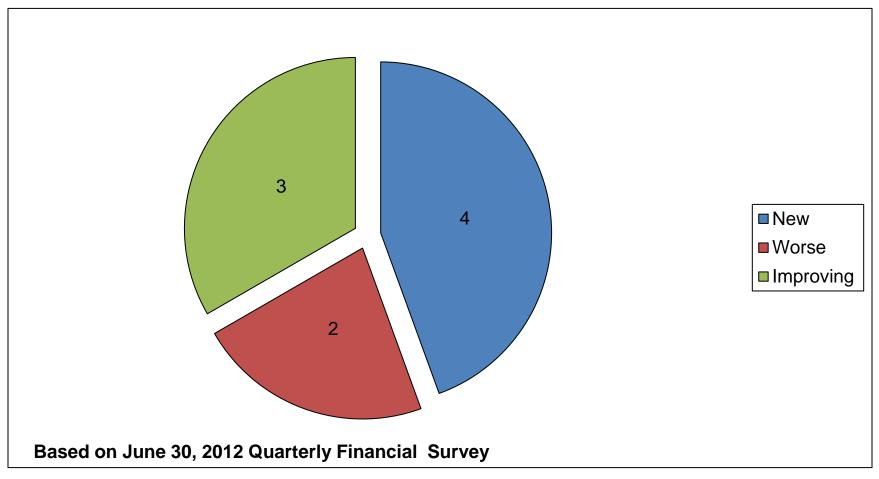
• 5 RBOs file monthly financial statements



### Status of All Risk Bearing Organizations at June 30, 2012









### CAP Status from 6/30/2012 filings

- ✤ Of the 5 continuing CAPs:
  - 3 improving (meeting their approved CAP milestones)
  - 2 declining
    - 1 RBO submitted revised projections
    - 1 RBO recommended administrative action

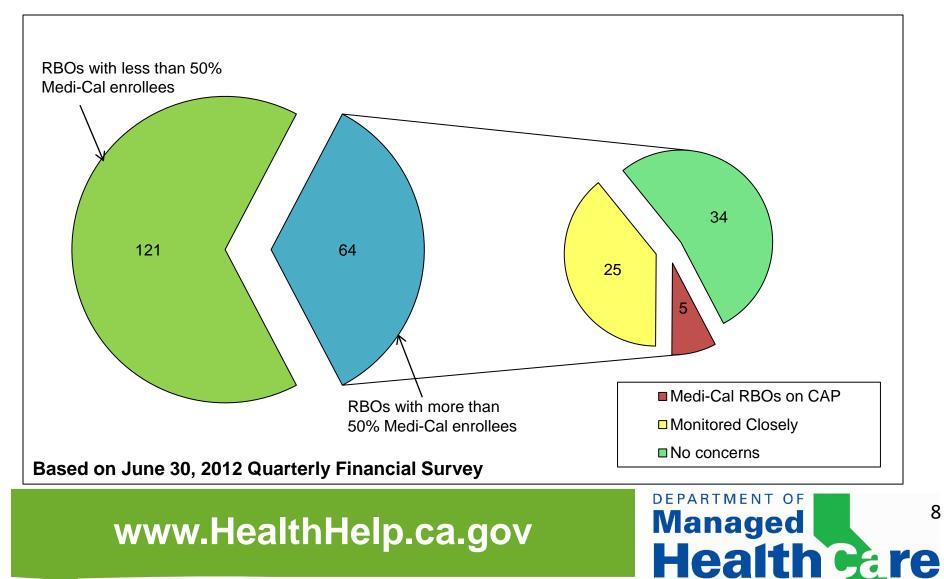


### Current CAP Status @ 9/30/12

- 3 RBOs are meeting the final CAP projections
- 1 RBO was not meeting the final CAP projections and was dedelegated
- 1 RBO completed their CAP successfully



### Status of RBOs with Greater than 50% Medi-Cal Enrollment





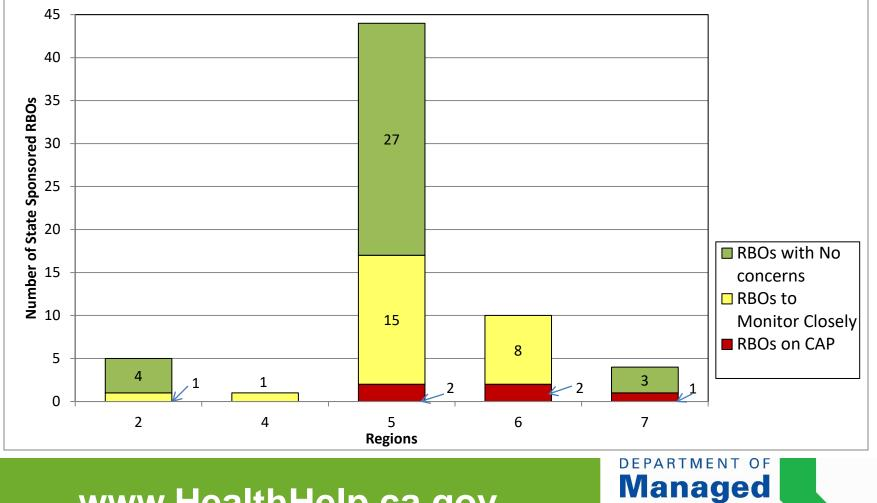
Region 3 Region 1 Butte Colusa Del Norte Glenn Invo Humboldt Lake Lassen Mendocino Modoc Plumas Shasta Sierra Siskiyou Tehama Trinity Region 2 Alameda Amador **Contra Costa El Dorado** Marin Napa Nevada Placer Sacramento San Francisco San Bernardino San Joaquin San Mateo Santa Clara Santa Cruz Solano Sonoma Sutter Yolo Yuba

- Alpine Calaveras Fresno Kings Madera Mariposa Merced Mono Monterey San Benito Stanislaus Tulare Tuolumne **Region 4** Kern
- San Luis Obispo Santa Barbara
- **Region 5** Los Angeles Orange Ventura
- Region 6 **Riverside**
- Region 7 Imperial San Diego

#### www.HealthHelp.ca.gov

DEPARTMENT OF 9 Managed Health re

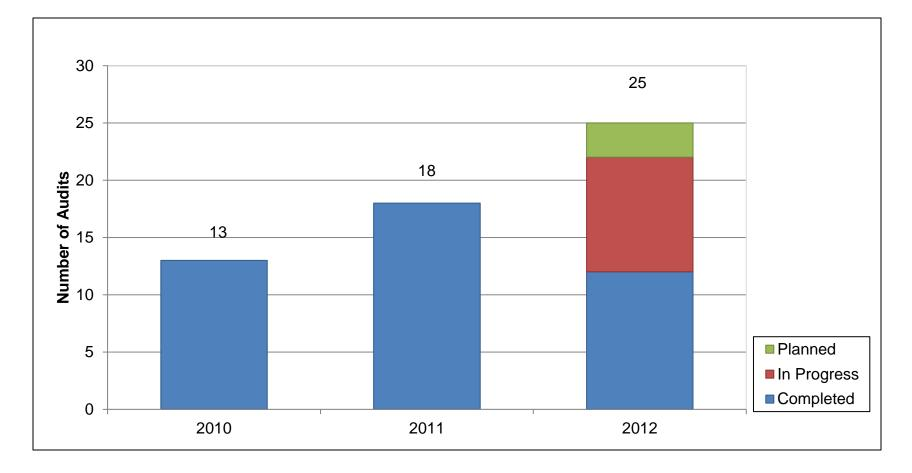
### Performance of State Sponsored RBOs by region



#### www.HealthHelp.ca.gov

10 Health re

### **RBO Audits**



#### www.HealthHelp.ca.gov

Managed 11 Health are

### **Common RBO Audits Findings**

- Interest/penalty is not included or is incorrectly calculated on late claims and PDR
- Holding claims payment checks
- Claims are not paid accurately and/or processed within 45 working days
- Claim not date stamped correctly at time of receipt
- Claims are not forwarded within 10 working days
- Claims/PDR are not acknowledged timely



### **RBO Deficiencies Identified in DMHC** Claims Audit for 2012

Types of Deficiencies	RBO#1	RBO#2	RBO#3	RBO#4	RBO#5	RBO#6	RBO#7	RBO#8	RBO#9	Total
Claims/PDR not paid accurately			1	1		1			1	4
Interest/penalty not included or										
incorrectly	1	1	1	1	1	1	1	1	1	9
Holding claims checks								1		1
Claim/PDR date stamped incorrectly	1				1	1				3
Claims not forwarded within 10 working	1									5
days					1					1
Claims/PDR not acknowledged timely					1					1



# **Questions?**

