Provider Solvency Quarterly Update

October 18, 2017

Michelle Yamanaka
Supervising Examiner, Office of Financial Review





Risk Bearing Organization (RBO) Financial Reporting as of 6/30/17

184 Risk Bearing Organizations are required to file survey reports:

Annual:

 All RBOs file Annual Survey Reports (based on audited financial statements).

Quarterly:

- 138 RBOs filed Quarterly Survey Reports
- 46 RBOs filed Compliance Statements

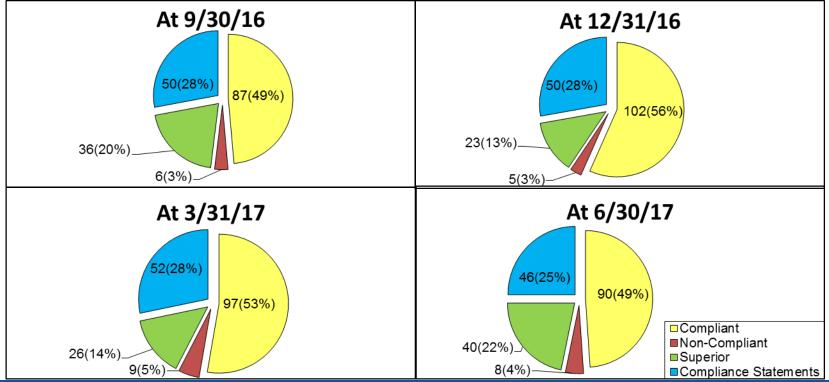
Monthly:

6 RBOs filed monthly financial statements





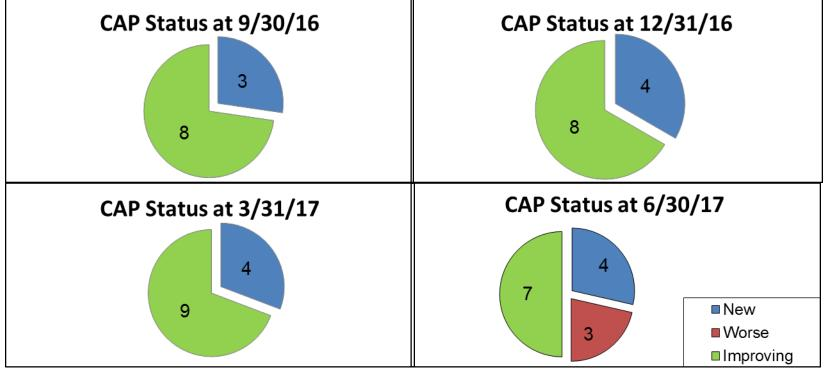
Status of all Risk Bearing Organizations







Status of Corrective Action Plans by RBO







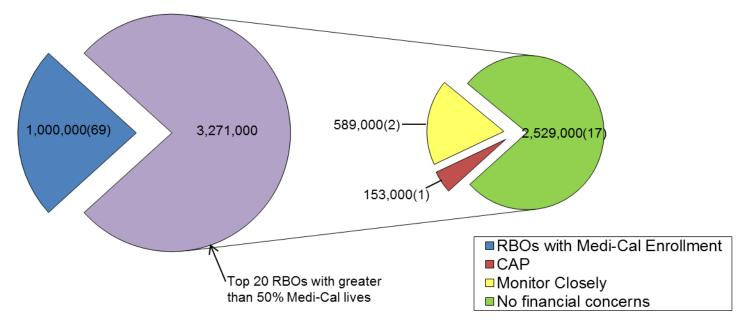
CAP Review Summary as of 6/30/17

RBO	Enrollment at FYE	Deficiency	CAP Review as of					
			QE 6/30/17	QE 3/31/17	QE 12/31/16	QE 9/30/16	QE 6/30/16	2015
Accountable Health Care IPA	150k-200k	TNE,WC,CC	Х	X				Х
Asian American Medical Group	5k-10k	CT	Х	Х	Х			
Bright Health Physicians of PIH	50k-75k	CT			Х	Х		Х
Bright Health Physicians of PIH	50k-75k	WC					Х	Х
Children First Medical Group, Inc.	50k-75k	CT				Х		Х
Chinese Community Health Care Association	10k-15k	CT	Х	X	Х			
College Health IPA	200k+	CT		Х	Х	Х	Х	Х
Desert Valley Medical Group	0-5k	TNE, WC	Х			X	Х	Х
Facey Medical Foundation	75k-100k	WC	Х	Х	Х			
Family Care Specialists Medical Group	10k-15k	CT	Х	X				
Fenix Medical Group	0-5k	TNE, WC					Х	Х
First Choice Medical Group	75k-100k	TNE, WC, CC					Х	Х
Horizon Valley Medical Group	15k-20k	TNE		Х	Х	Χ		
Imperial Health Holdings, A Professional Medical Corporation	0-5k	TNE	Х	Х				
Independence Medical Group	100k-150k	TNE, WC					Х	Х
Jade Health Care Medical Group	0-5k	TNE	Х	Х	Х			
Jade Health Care Medical Group	0-5k	WC	Х					
Maverick Medical Group	10k-15k	TNE, WC	Х	X	Х	X	Х	Х
Merit IPA	0-5k	TNE,WC, CC	Х					
Nivano Physicians, Inc. (Formerly Sierra Nevada Medical Associates, Inc.)	40k-50k	TNE, CT	Х	Х	Х	Х		Х
Northern California Physicians Care Network, Inc.	0-5k	TNE, WC, CC		Х	Х	Х		
Omnicare Medical Group	30k-40k	TNE, CC				Х	Х	Х
Physicians Medical Group of San Jose	75k-100k	CT	Х	Х			Х	Х
Qualcare Incorporated	0-5k	TNE, WC, CC			Х	Х	Х	Х
Santa Clara County IPA	20-30k	TNE					X I	Х
Verity Medical Foundation (Formerly DCHS Medical Foundation)	15k-20k	WC	Х		Х	Х	X	X

Deficiency						
CT – Claims Timeliness						
CC - Cash-to-Claims Ratio						
TNE – Tangible Net Equity						
WC – Working Capital						



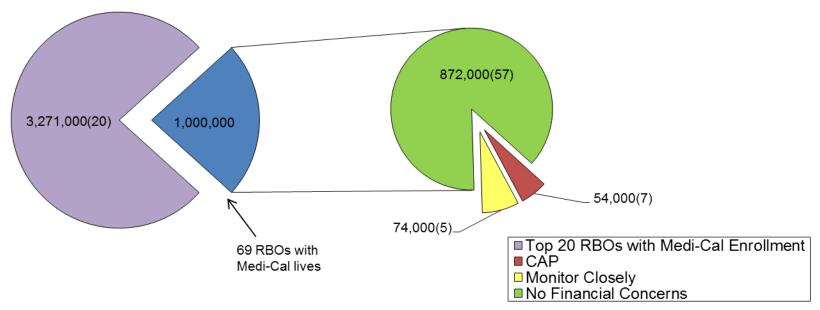
Top 20 RBOs with Greater than 50% Estimated Medi-Cal Lives







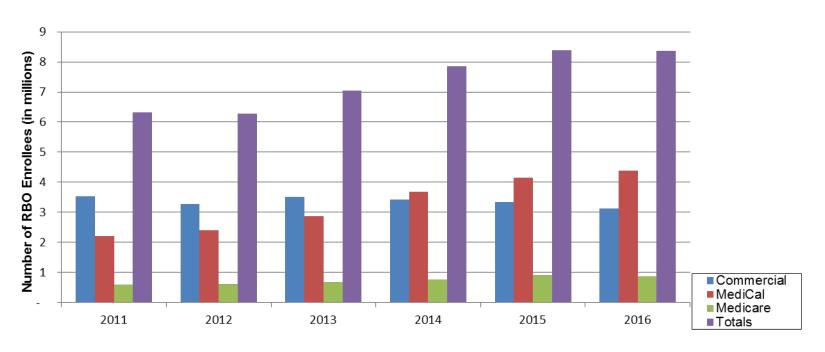
Remaining RBOs with Medi-Cal Lives







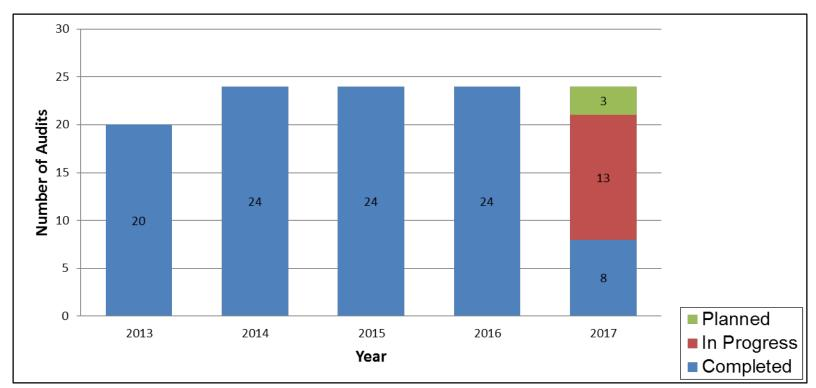
Total RBO Enrollment Trend







RBO Audits







Questions?



