# Health Plan Quarterly Update

January 30, 2019

Pritika Dutt

Deputy Director, Office of Financial Review





## **Knox-Keene Licensed Plans**

	1/3/2018	1/3/2019
Full Service (Health)	75	79
Dental	15	15
Behavioral Health	12	13
Vision	9	9
Pharmacy (Medicare Part D)	3	2
Discount	3	3
Chiropractic	3	3
Dental/Vision	2	2
Total	122	126







# **Full Service Enrollment**

	9/30/15	9/30/16	9/30/17	9/30/18
Full Service Lives**	24.59	25.80	26.15	26.35
Key Enrollment Blocks:				
Total Commercial	12.58	13.10	13.17	13.41
Total Government	12.01	12.70	12.98	12.94

<sup>\*\*</sup> Total Service Lives as reported by Plans excluding Plan to Plan, ASO, Med Supp and other minor categories.





## **Commercial Enrollment: HMO**

	9/30/15	9/30/16	9/30/17	9/30/18
Large Group	7.66	7.69	7.73	8.00
Small Group	1.20	1.29	1.38	1.39
Individual	1.05	1.02	1.16	1.30
Total HMO	9.91	10.00	10.27	10.69





### **Commercial Enrollment: PPO/EPO**

	9/30/15	9/30/16	9/30/17	9/30/18
Large Group	1.14	1.22	1.19	1.22
Small Group	0.38	0.60	0.66	0.70
Individual	1.15	1.28	1.05	0.80
Total PPO/EPO	2.67	3.10	2.90	2.72





### **Government Enrollment**

	9/30/15	9/30/16	9/30/17	9/30/18
Medi-Cal	9.78	10.39	10.59	10.45
Medicare Risk	2.23	2.31	2.39	2.49
<b>Total Government</b>	12.01	12.70	12.98	12.94





# **Closely Monitored Plans**

	9/30/17	9/30/18
Full Service Plans	20	25
Medi-Cal	0	5
Medicare Advantage	3	5
Commercial	6	6
Restricted	11	9
<b>Specialized Service Plans</b>	3	2
Total	23	27





# **Closely Monitored Plans - 9/30/18**

	Number of Plans	Enrollment
Full Service Plans	25	6,219,101
Medi-Cal	5	5,023,146
Medicare Advantage	5	89,567
Commercial	6	948,460
Restricted	9	157,928
<b>Specialized Service Plans</b>	2	128,187





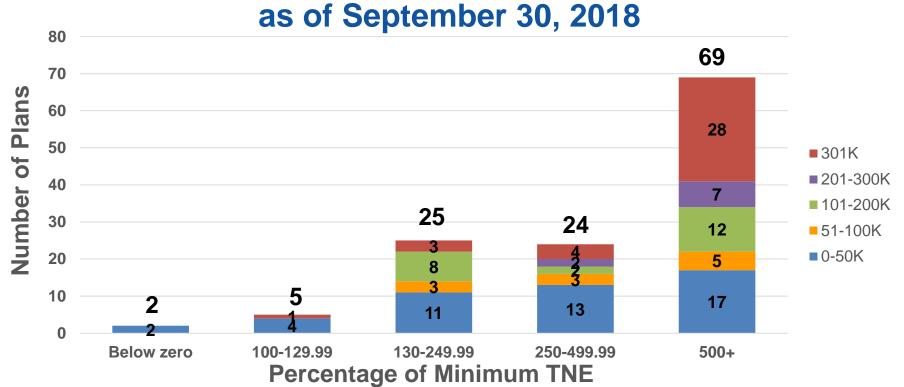
#### **TNE Deficient Plans**

Quarter Ending	9/30/15	9/30/16	9/30/17	9/30/18
Number of Plans	1-FS	1-FS 1-Spec	1-FS	2-FS
Covered Lives	10,575	91,285	8,238	65,445
Plan(s)	1. Universal Care	<ol> <li>Health</li> <li>Advocate</li> <li>West, Inc.</li> <li>Sutter</li> <li>Health Plan</li> </ol>	1. Golden State Medicare Health Plan	<ol> <li>Premier</li> <li>Health Plan</li> <li>Services, Inc.</li> <li>Universal</li> <li>Care</li> </ol>





#### Tangible Net Equity of All Plans by Enrollment

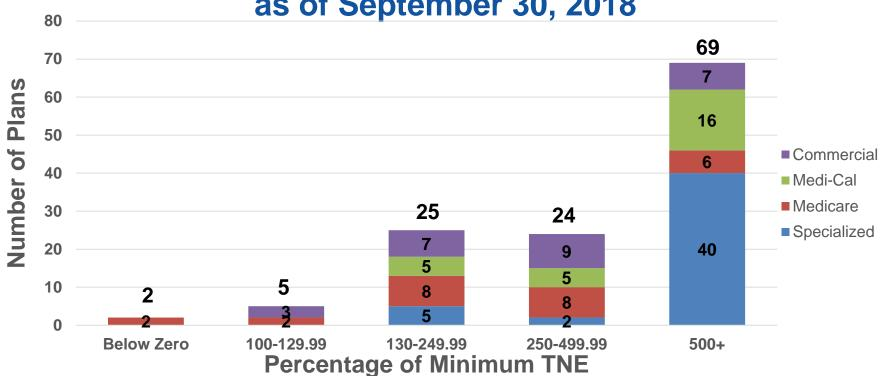




HealthHelp.ca.gov



# Tangible Net Equity of All Plans by Line of Business as of September 30, 2018

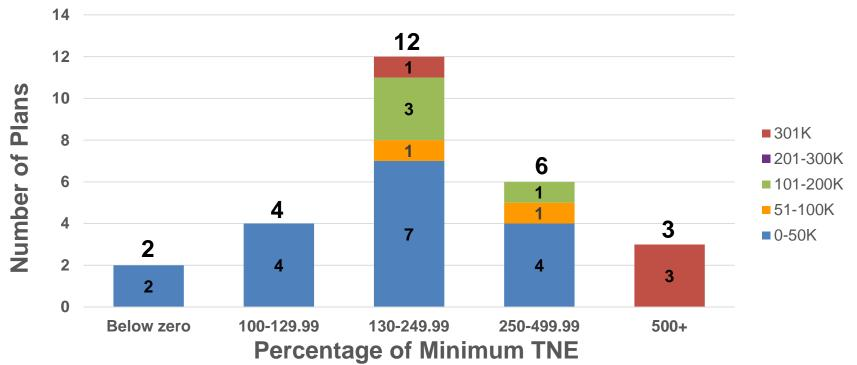








# Net Equity of Closely Monitored Plans by Enrollment as of September 30, 2018

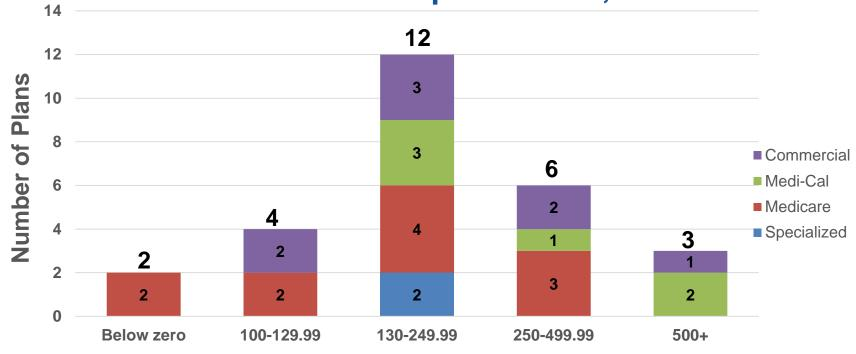








# Tangible Net Equity of Closely Monitored Plans Line of Business as of September 30, 2018



**Percentage of Minimum TNE** 







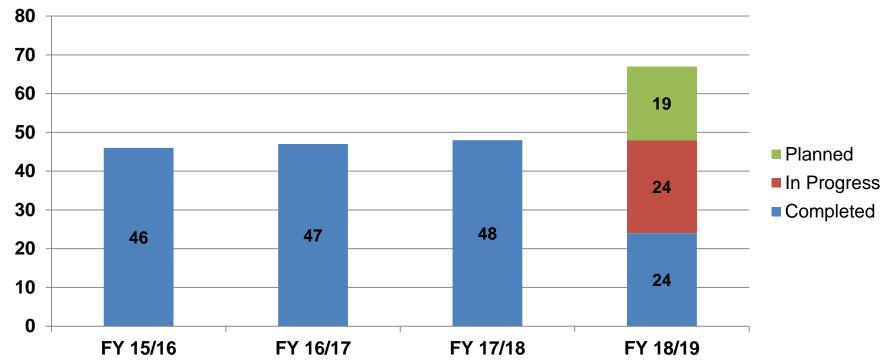
## **Corrective Action Plans**

	Total
Pending Approval	8
In progress	14
Total	22





### **Number of Examinations**







# Questions



