Provider Solvency Update

August 21, 2013

Gil RiojasSenior Examiner



Provider Solvency and Support Unit

- Financial Survey Reviews
- Claims Settlement Practices Reviews
- Approve and monitor the Corrective Action Plan Process
- Claims and Provider Dispute Resolution Audits
- Financial Audits



Risk Bearing Organization (RBO) Financial Reporting as of 3/31/2013

176 Risk Bearing Organizations file survey reports : Annual:

 All RBOs file Annual Survey Reports (based on audited financial statements)

Quarterly:

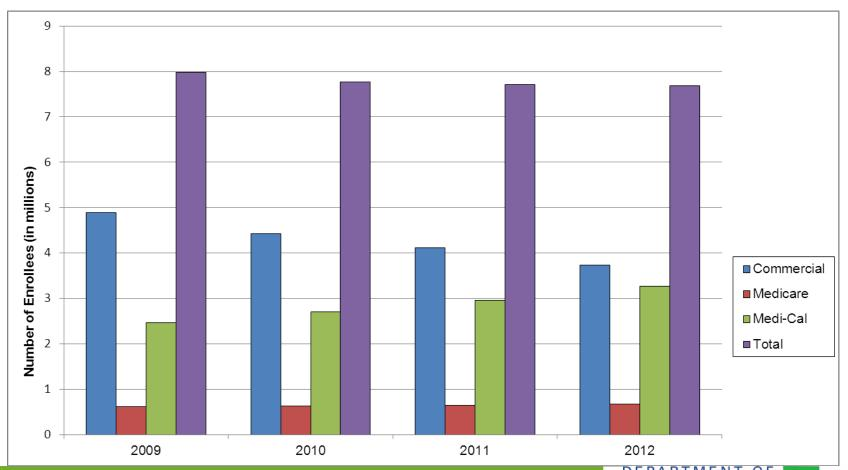
- 129 RBOs file Quarterly Survey Reports
- 47 RBOs file Compliance Statements

Monthly:

3 RBOs file monthly financial statements

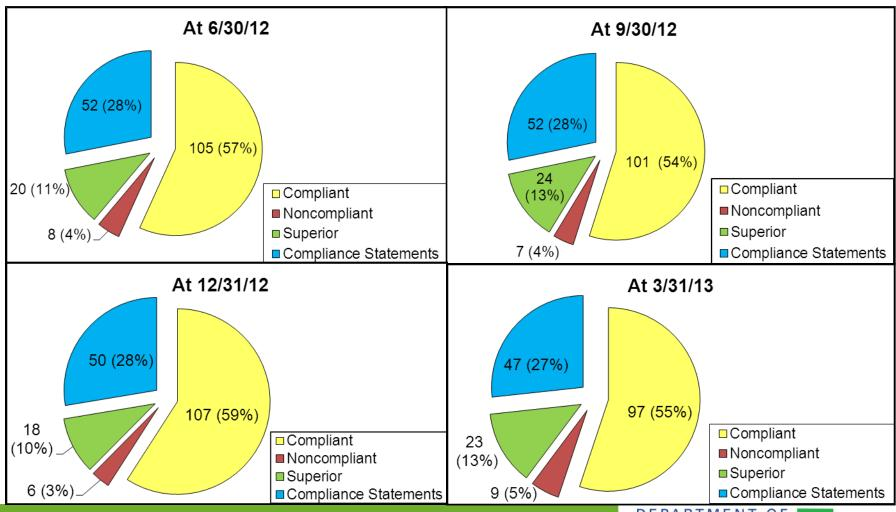


Total Medical Group Enrollment by Business Type (2009 -2012)



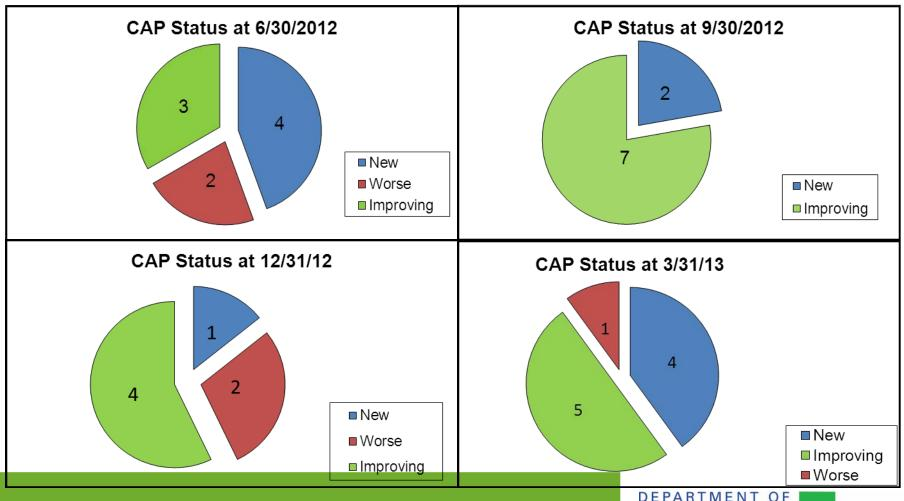


Status of All Risk Bearing Organizations





CAP Status





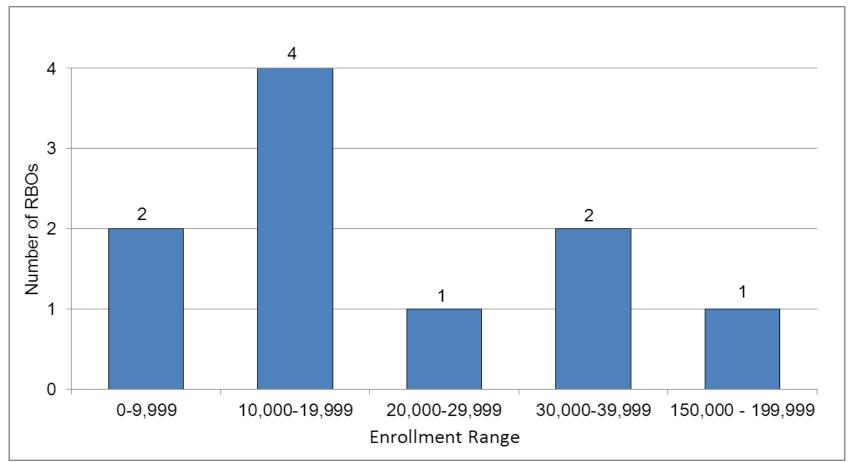
Current CAP Status as of July 31, 2013

From the 10 CAPs at the quarter ended 3/31/13:

- Four are meeting their CAP projections
- One CAP was successfully completed
- One RBO was not meeting projections
- Four are currently in review

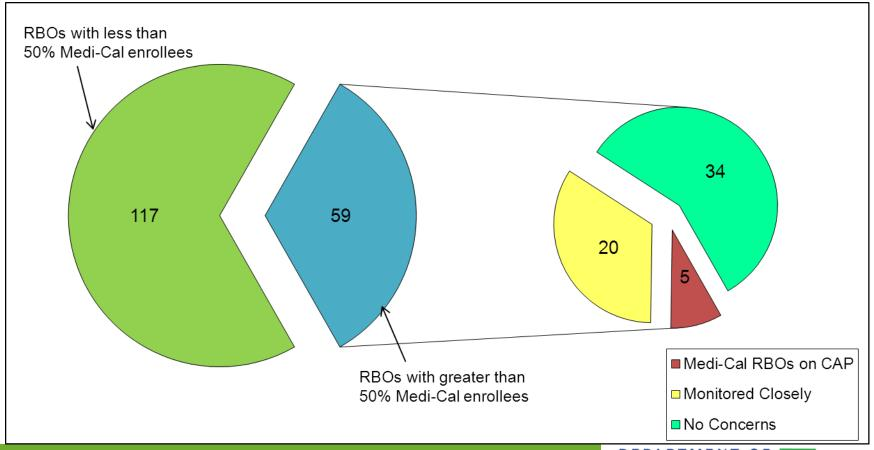


Enrollment Range for RBOs on CAP at 3/31/13





Status of RBOs with Greater than 50% Medi-Cal Enrollment at March 31, 2013



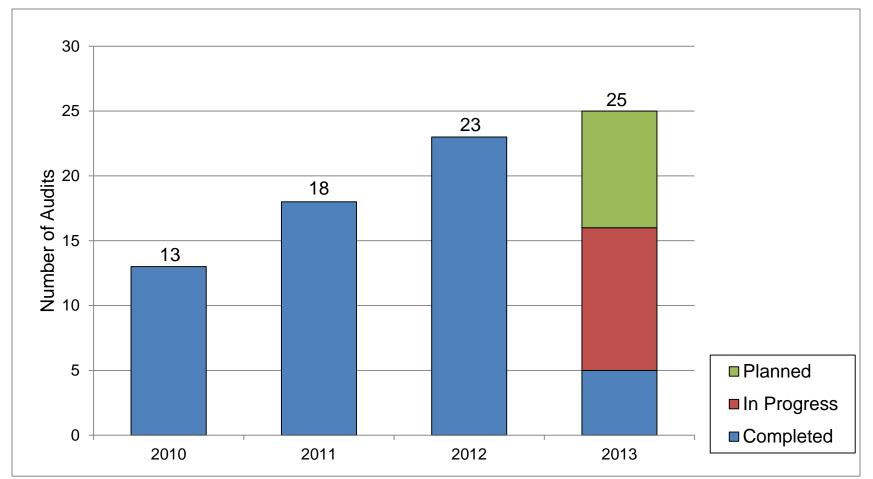


Status of RBOs with Greater than 50% Medi-Cal Enrollment

	RBOs with less than 50% Medi- Cal Enrollees	RBOs with more than 50% Medi- Cal Enrollees	Medi-Cal RBOs on Corrective Action Plan	Medi-Cal RBOs Monitored Closely	Medi-Cal RBOs with No Financial Concerns
Q2 2012	121	64	5	25	34
Q3 2012	121	63	5	21	37
Q4 2012	119	62	4	24	34
Q1 2013	117	59	5	20	34



RBO Audits





Questions?

