Health Plan Quarterly Update

July 19, 2017

Stephen Babich
Supervising Examiner, Office of Financial Review





Knox-Keene Licensed Plans

	6/30/2016	6/30/2017
Full Service (Health)	73	74
Dental	15	15
Behavioral Health	12	12
Vision	10	10
Pharmacy (Medicare Part D)	4	3
Discount	3	3
Chiropractic	3	3
Dental/Vision	2	2
Total	122	122





Full Service Enrollment

(in Millions)

	3/31/14	3/31/15	3/31/16	3/31/17
Full Service Lives**	21.59	24.68	24.94	26.25
Key Enrollment Blocks:				
Total Commercial	12.05	12.74	13.18	13.32
Total Government	9.54	11.94	11.75	12.92

^{**} Total Service Lives as reported by Plans excluding Plan to Plan, ASO, Med Supp and other minor categories.





Commercial Enrollment

(in Millions)

	3/31/14	3/31/15	3/31/16	3/31/17
Total HMO	9.70	10.03	10.09	10.35
Large Group	7.67	7.63	7.68	7.69
Small Group	1.25	1.21	1.25	1.37
Individual	0.69	1.10	1.09	1.23
POS	0.09	0.09	0.07	0.06
PPO/EPO	2.35	2.71	3.09	2.97
Total Commercial	12.05	12.74	13.18	13.32





Government Enrollment

(in Millions)

	3/31/14	3/31/15	3/31/16	3/31/17
Medi-Cal	7.49	9.77	9.53	10.62
Medicare Risk	2.03	2.16	2.21	2.29
Other Government Programs	0.02	0.01	0.01	0.01
Total Government	9.54	11.94	11.75	12.92





Closely Monitored Plans

as of June 20, 2017(QE 3/31/2017)

	2016	2017
Full Service Plans	20	16
Medi-Cal	3	3
Medicare Advantage	9	6
Commercial	8	7
Behavioral Health	2	2
Dental	2	2
Vision	1	2
Total	25	22





TNE Deficient Plans

Quarter Ending	3/31/14	3/31/15	3/31/16	3/31/2017
Number of Plans	3-FS	1-FS	0	0
Covered Lives	220,382	2,256	0	0
Plan(s)	 Alameda Alliance for Health Alignment Health Plan Premier Health Plan 	Premier Health Plan		

FS=Full Service **Spec**=Specialized

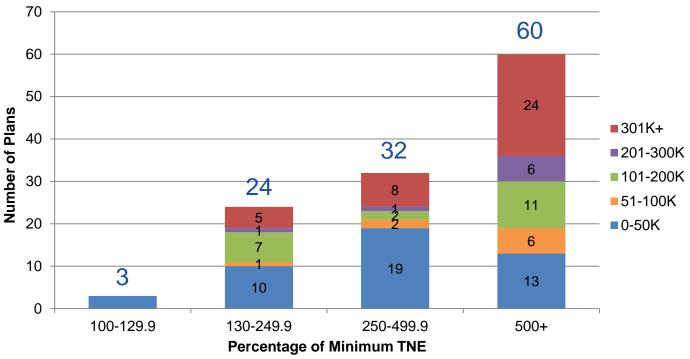








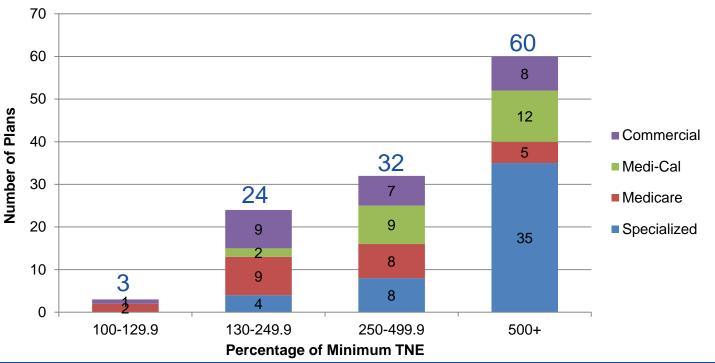
Tangible Net Equity of All Plans by Enrollment as of March 31, 2017







Tangible Net Equity of All Plans by Line of Business as of March 31, 2017







Tangible Net Equity of Closely Monitored Plans by Enrollment

as of June 20, 2017(QE 3/31/2017)



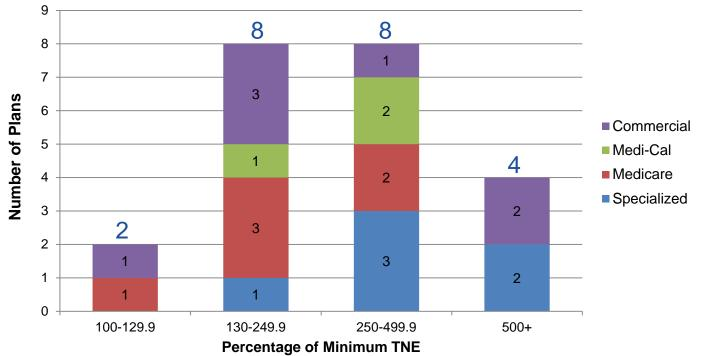






Tangible Net Equity of Closely Monitored Plans by Line of Business

as of June 20, 2017(QE 3/31/2017)









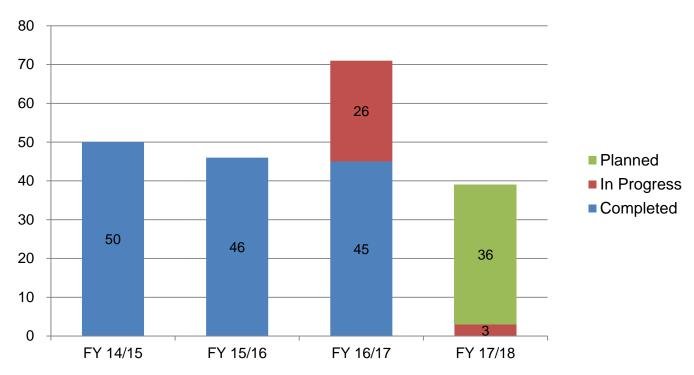
Corrective Action Plans

CAP	Total
Pending Approval	8
In Progress	16
Total	24





Number of Examinations







Questions?



