Health Plan Quarterly Update

January 18, 2017

Stephen Babich Supervising Examiner, Office of Financial Review

CaliforniaDMHC
@CADMHC
CaliforniaDMHC

HealthHelp.ca.gov

DEPARTMENT OF

Managed

Health

1

DFO Responsibilities

- Review of Health Plan Filings
- Financial Statement Review
- Financial Examinations
- Claims Initiative Exams
- Medical Loss Ratio Exams

CaliforniaDMHC
@CADMHC
CaliforniaDMHC

HealthHelp.ca.gov

DEPARTMENT OF

Managed

Health

2

DFO Updates

- 1. Number of Licensed Plans
- 2. Enrollment
- 3. Closely Monitored Plans
- 4. Tangible Net Equity (TNE) Deficient Plans
- 5. TNE of Plans

CaliforniaDMHC
 @CADMHC
 CaliforniaDMHC

HealthHelp.ca.gov

DEPARTMENT OF

Managed

Health

3

Knox-Keene Licensed Plans

| | | 12/21/2015 | 12/21/2016 |
|--|---|------------|------------|
| | Full Service (Health) | 72 | 74 |
| | • Dental | 15 | 15 |
| | Behavioral Health | 12 | 12 |
| | Vision | 10 | 11 |
| | • Pharmacy (Medicare Part D) | 5 | 4 |
| | Discount | 3 | 3 |
| | Chiropractic | 3 | 3 |
| | Dental/Vision | 2 | 2 |
| | Grand Total | 122 | 124 |
| f CaliforniaDMHC y @CADMHC w CaliforniaDMHC | HealthHelp.ca.gov HealthHelp.ca.gov | | |

4

' A

Full Service Enrollment (in Millions)

| | 9/30/13 | 9/30/14 | 9/30/15 | 9/30/16 |
|------------------------|---------|---------|---------|---------|
| Full Service Lives** | 19.98 | 23.38 | 24.59 | 25.84 |
| Key Enrollment Blocks: | | | | |
| Total Commercial | 11.25 | 12.45 | 12.56 | 13.10 |
| Total Government | 8.73 | 10.93 | 12.03 | 12.74 |

** Total Service Lives as reported by Plans excluding Plan to Plan, ASO, Med Supp and other minor categories.

CaliforniaDMHC
@CADMHC
CaliforniaDMHC

HealthHelp.ca.gov

Managed 5 Health care

Commercial Enrollment (in Millions)

| | 9/30/13 | 9/30/14 | 9/30/15 | 9/30/16 |
|------------------|---------|---------|---------|---------|
| Total HMO | 9.67 | 9.83 | 9.89 | 10.00 |
| Large Group | 7.60 | 7.66 | 7.57 | 7.63 |
| Small Group | 1.38 | 1.17 | 1.20 | 1.29 |
| Individual | 0.59 | 0.91 | 1.03 | 1.01 |
| Point of Service | 0.10 | 0.09 | 0.09 | 0.07 |
| PPO/EPO | 1.58 | 2.62 | 2.67 | 3.10 |
| Total Commercial | 11.25 | 12.45 | 12.56 | 13.10 |

CaliforniaDMHC
@CADMHC
CaliforniaDMHC

HealthHelp.ca.gov

DEPARTMENT OF

Managed

Health

6

Government Enrollment (in Millions)

| | 9/30/13 | 9/30/14 | 9/30/15 | 9/30/16 |
|---------------------------|---------|---------|---------|---------|
| Medi-Cal | 6.70 | 8.81 | 9.83 | 10.44 |
| Healthy Families Program | 0.03 | 0 | 0 | 0 |
| Medicare Risk | 1.98 | 2.10 | 2.19 | 2.29 |
| Other Government Programs | 0.02 | 0.02 | 0.01 | 0.01 |
| Total Government | 8.73 | 10.93 | 12.03 | 12.74 |



HealthHelp.ca.gov

DEPARTMENT OF

Managed

Health

7

Closely Monitored List

- Confidential
- Purpose
- Examples
 - "New" licensees
 - Liquidity and access to capital
 - Financial trend and TNE position
- Period of time considered "Closely Monitored"

CaliforniaDMHC
 @CADMHC
 CaliforniaDMHC

HealthHelp.ca.gov

DEPARTMENT OF

Managed

Health

8

Closely Monitored Plans (QE 9/30/2016)

| Full Service Plans | | 17 |
|--------------------------|---|----|
| Medi-Cal | 1 | |
| Medicare Advantage | 9 | |
| Commercial | 7 | |
| Behavioral Health | | 2 |
| Dental | | 3 |
| Vision | | 2 |
| Total | | 24 |

f CaliforniaDMHC
@CADMHC
CaliforniaDMHC

HealthHelp.ca.gov

Managed 9 Health c re

TNE Deficient Plans

| Quarter Ending | 9/30/13 | 9/30/14 | 9/30/15 | 9/30/16 |
|-----------------|---------|---------------------------|-------------------|--------------------------|
| Number of Plans | 0 | 1-FS | 1-FS | 1-FS |
| Covered Lives | 0 | 2,628 | 10,575 | 45,264 |
| Health Plan | | Premier Health Plan | Universal Care | Sutter Health Plan |

FS=Full Service



HealthHelp.ca.gov

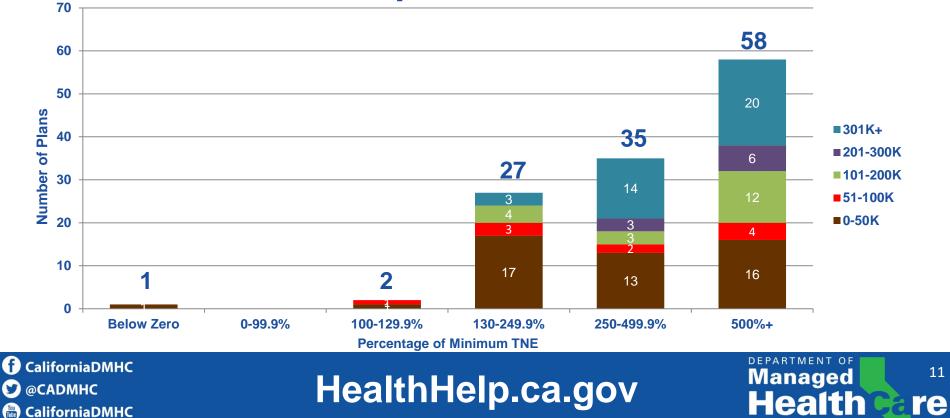
DEPARTMENT OF

Managed

Health

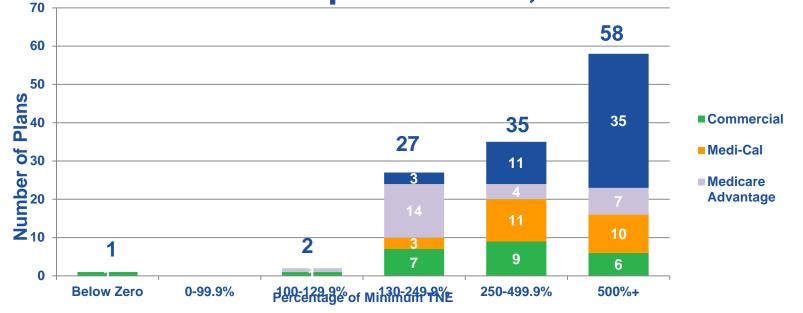
10

Tangible Net Equity of All Plans by Enrollment as of September 30, 2016



11

Tangible Net Equity of All Plans by Line of Business as of September 30, 2016

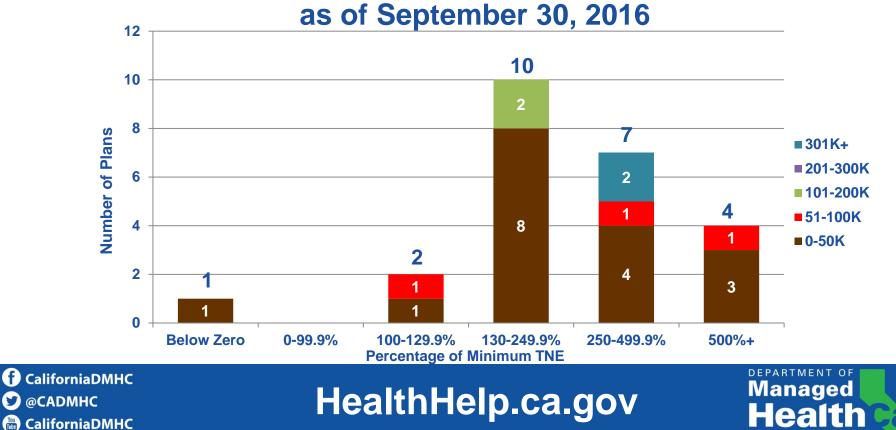


f CaliforniaDMHC
@CADMHC
CaliforniaDMHC

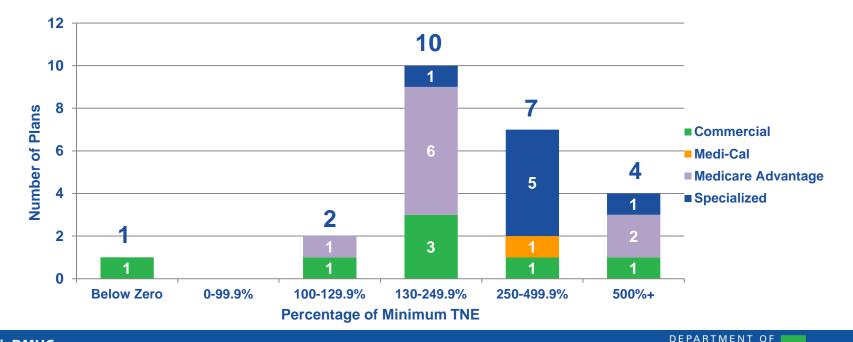
HealthHelp.ca.gov

Managed 12 Health c re

Tangible Net Equity of Closely Monitored Plans by Enrollment



Tangible Net Equity of Closely Monitored Plans by Line of Business as of September 30, 2016



CaliforniaDMHC
@CADMHC
CaliforniaDMHC

HealthHelp.ca.gov

14

re

Managed

Health

Corrective Action Plans

| CAP | Total |
|----------------------------|-------|
| Pending Oversight Approval | 6 |
| In Progress | 17 |
| Total | 23 |



HealthHelp.ca.gov

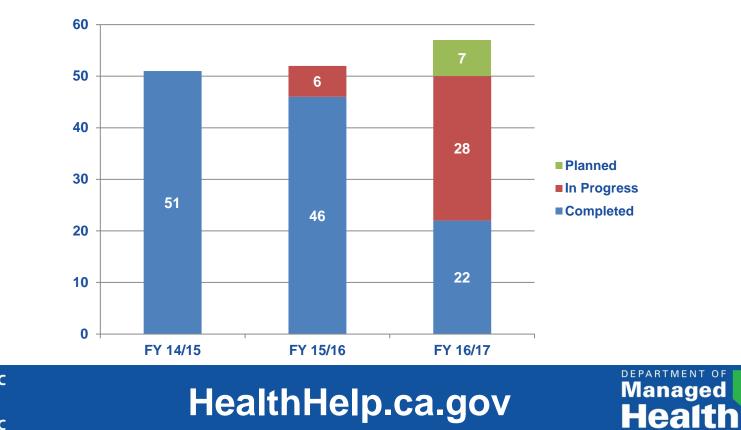
DEPARTMENT OF

Managed

Health

15

Number of Examinations



¹⁶

CaliforniaDMHC
@CADMHC
CaliforniaDMHC

FY=Fiscal Year

Questions



HealthHelp.ca.gov

Managed 17 Health care