DIVISION OF FINANCIAL OVERSIGHT UPDATE TO THE FSSB

August 21, 2013

Suzanne Goodwin-Stenberg

Chief, Division of Financial Oversight



DFO Updates

- # of Licensed Plans
- 2. Enrollment
- 3. Tangible Net Equity of Plans
- 4. Closely Monitored Plans
- TNE Deficient Plans

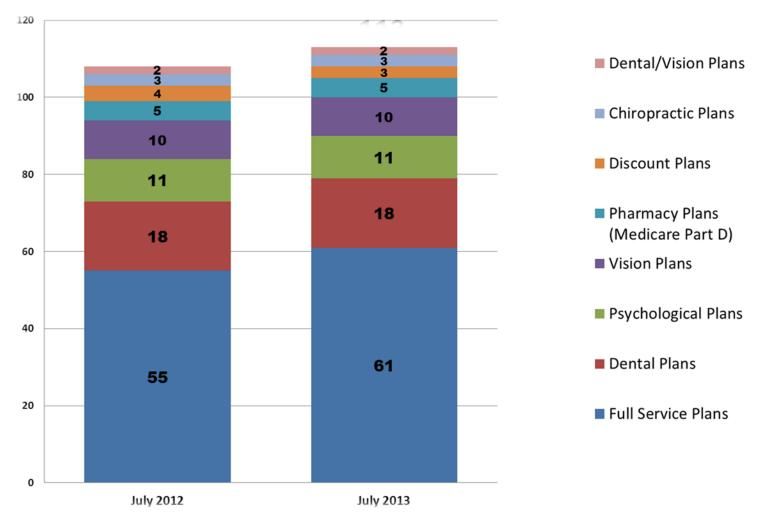


DFO Responsibilities

- Review of Health Plan Filings
- Financial Statement Review
- Financial Examinations
- Claims Initiative Exams
- Medical Loss Ratio Exams



Knox-Keene Licensed Plans





Full Service Enrollment* (in Millions)

6/30/12 9/30/12 12/31/12 3/31/13

Full Service Lives 22.5 22.6 22.4

Key Enrollment Blocks:

Total Commercial	10.35	10.28	10.22	10.10
-------------------------	-------	-------	-------	-------

Total Government 8.56 8.61 8.63 8.72

*Total Enrollment as reported by Plans including Plan to Plan enrollees.

Managed 5
Health & re

Commercial Enrollment* (in Millions)

	6/30/12	9/30/12	<u>12/31/12</u>	<u>3/31/13</u>
Large Group	7.49	7.46	7.44	7.31
Small Group	1.04	1.03	1.03	1.00
Individual	0.17	0.17	0.16	0.16
Point of Service	0.07	0.08	0.08	0.08
PPO (Group & Ind.)	<u>1.58</u>	<u>1.54</u>	<u>1.51</u>	<u>1.55</u>
Total Commerc	ial 10 ₋ 35	10.28	10.22	10.10

^{*}Total Enrollment as reported by Plans including Plan to Plan enrollees.



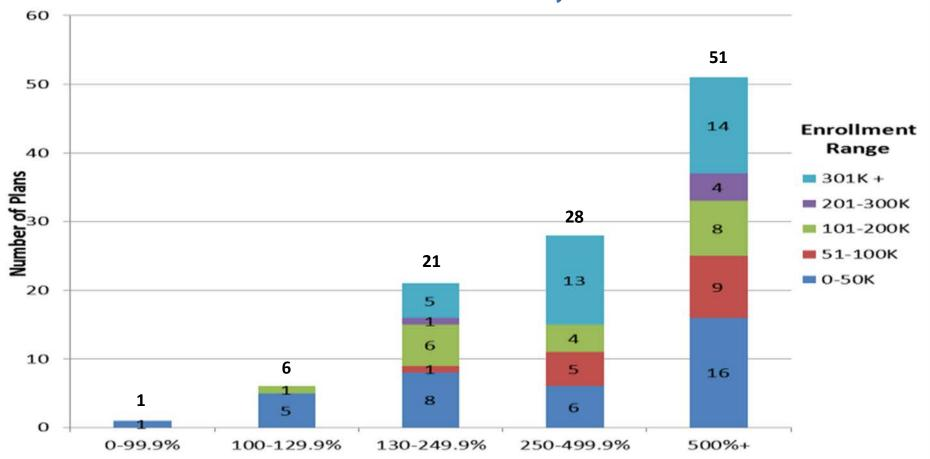
Government Enrollment * (in Millions)

	<u>6/30/12</u>	9/30/12	<u>12/31/12</u>	<u>3/31/13</u>
Medi-Cal	5.52	5.55	5.56	5.91
Medicare Risk & Medicare Supplement				
	2.18	2.21	2.24	2.29
Healthy Families Program				
	0.86	0.85	0.83	0.52
Total Government	8.56	8.61	8.63	8.72

^{*}Total Enrollment as reported by Plans including Plan to Plan enrollees.



Tangible Net Equity of Plans as of March 31, 2013



Percentage of Minimum TNE



Closely Monitored Plans

	3/31/2012	12/31/2012	3/31/2013*
Full Service Plans	22	22	24
Dental Plans	4	4	4
Pharmacy Plans	4	1	1
Discount Plans	3	2	2
Psychological Plans	2	1	2
Vision Plans	<u>6</u>	<u>2</u>	<u>2</u>
Total	41	32	35

^{*}Approximately 2 million full service enrollees & 2.4 million specialty enrollees are in Closely Monitored Plans



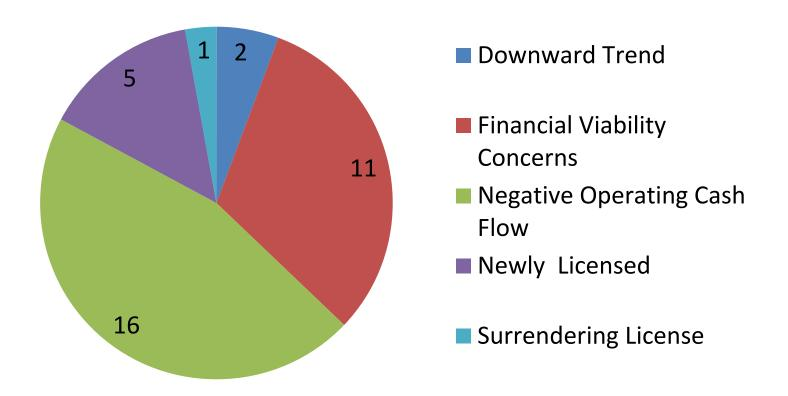
Closely Monitored Full Service Plans as of March 31, 2013

3/31/2012	3/31/2013

Medicare Plans	12	11
Medi-Cal Plans	7	6
Commercial Plans	<u>3</u>	<u>7</u>
Total	22	24

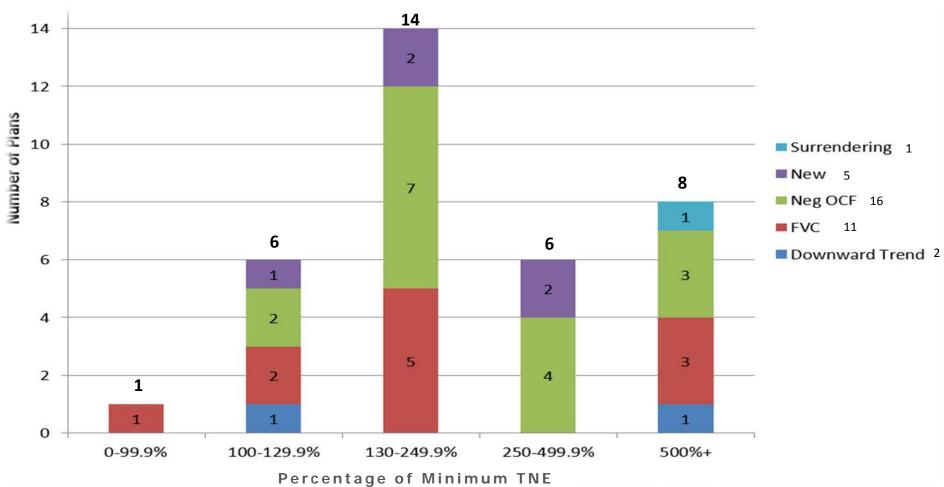
Managed 10
Health are

Details of Closely Monitored Plans as of March 31, 2013





Tangible Net Equity of Closely Monitored Plans as of March 31, 2013





TNE Deficient Plans

As of QE 12/31/2012

-1 Dental Plan, 14,967 lives

As of ME 5/31/2013

- -1 Discount Plan, 16,832 lives
- -2 Full Service Plans, 0 lives



Questions?

